


Nantucket Public Schools Nantucket, Massachusetts



Nantucket School Committee FY2018 Education Appropriation Nantucket Elementary School









- I. Nantucket Elementary Department Cover Page
- **II.** Appropriation Graphs
- Department budget portion of School Committee FY'17 Appropriation
- Department budget funding allocations by category
- III. Department New Requests New Savings with 'KEY TO CHANGES'
- Stakeholder change suggestions with support narrative
- IV. Department Financials: Fiscal Year 2016; 2017 budget; 2018 estimate
- Personnel staffing & three year budget comparisons

FY20	18 For	ecast	KEY to PROPOSED CHANGES	Projected	(Account Line Number)			
<u>Location</u>		ftes.	<u>ITEM</u>	<u>\$\$\$</u>	Org.	Obj.		
Nantucket In	ntermic	liate School						
NES/NIS		1.0	NIS * Add 1.0 fte NIS Principal	125,000	13591	51150		
NES/NIS		1.0	NIS * Add 1.0 fte NIS Nurse	65,922	13519	51150		
NES/NIS		1.0	NIS * Add 1.0 fte NIS Librarian	90,648	13561	51150		
NES/NIS		1.0	NIS * Add 1.0 fte NIS Guidance Counselor	90,648	13562	51150		
		4.0		372,218 (+)			

Budget Requests for Personnel – Fiscal Year 2018

Intermediate Principal

It will be beneficial to have a separate principal to run NIS. This person will have a more narrow focus of working with staff and students in grades 3-5, the state testing years. Having a building principal and assistant principal for 350+ students will enable all to put their energies into improving student achievement.

NIS Nurse

It has always been a challenge for one nurse to handle the daily needs of 730+ students. Adding a nurse to NIS will allow for more regular screenings, handling of daily visits, managing preventative care, and keeping health records updated.

NIS Librarian

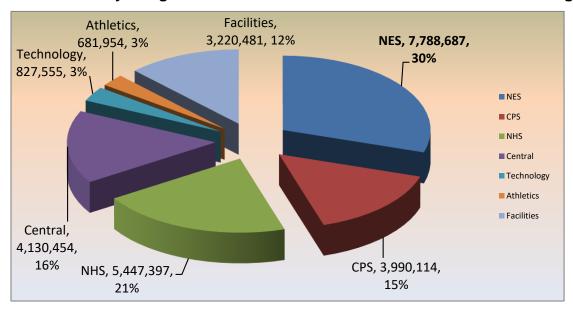
It will be necessary to staff the new library at NIS. Having three grades to teach and work with will allow for more curriculum integration. The librarian will be working with students in utilizing text resources and computers.

NIS Guidance Counselor

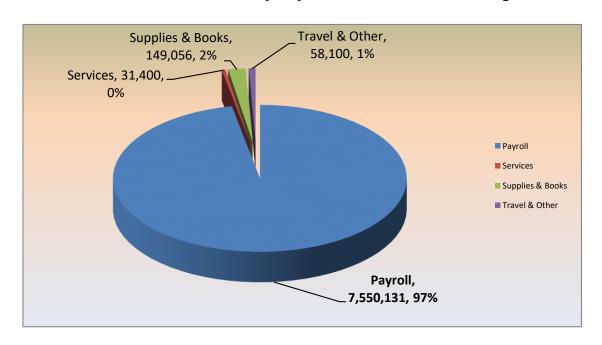
Currently, we have two guidance counselors serving students and families in grades PreK-5. This has meant working with 730+ students and families. In order to minimize the ratios of counselor to students and more approximate the support level of CPS and NHS, it is necessary to add a guidance counselor. We envision that we may need one person to be shared with NES and NIS, while keeping a fulltime counselor in each school. This is in response to greater needs of students in dealing with multiple issues that affect their access to academics.

12/15/2016 2 of 8

Nantucket Elementary Budget is 30% of the SY 2016-2017 School Committee Budget



Nantucket Elementary Payroll is 97% of the NES Budget



		2016		у Бер 2017		2018	FY 2016	FY 2017	FY 2018
NANTUCKET ELEMENTARY SCHOOL				-time eq					udget
		UAL				ECTED	ACTUAL	CURRENT	PROJECTED
13501 ELM GEN INST REMEDIAL SER	T	TA	T	TA	T	TA			
13501 51150 SALARIES SCHOOL	3.0		3.0		3.0		239,482	245,537	248,624
13501 51156 SALARY ADA COMPLIANCE							0	5,688	5,688
13501 51200 CURRICULUM/REMEDIATION 13501 51961 MEDICARE P/R TAX							4,135	2.642	
13501 51901 MEDICARE P/R 1AX 13501 54106 SUPPLIES							2,543	3,643 3,425	3,688 2,100
13501 55101 BOOKS							3,982	2,100	3,425
13501 57101 TRAVEL							3,762	2,100	
13301 37101 TRAVEL	Costs	reflect	2.3fte t	eachers	with ar	nrox.0.	v	•	
TOTAL ELM GEN INST REMEDIAL SER				itle One		promo	250,142	260,393	263,525
		a sy as			9- 4		-70,000	-70,000	-
							,		ne Salary Off-set
PUPIL COUNT:							67	70	
13502 ELM GEN INST SCH-WIDE	T	TA	T	TA	T	TA			
13502 51150 SALARIES	3.0		4.0		4.0		284,462	369,272	374,907
13502 51154 SALARIES, AIDES		1.0		0.0		0.0	36,175	0	0
13502 51961 MEDICARE							4,688	5,355	5,436
13502 54106 SUPPLIES							28,902	31,521	30,744
13502 55101 BOOKS							0	0	5,500
13502 57885 SCHOOL-WIDE TECHNOLOGY							40,559	19,223	29,000
TOTAL ELM GEN INST SCHOOL WIDE							394,787	425,371	445,588
SOCIAL WORKER PUPIL COUNT:							43	64	I .
ISLE PROGRAM PUPIL COUNT:							148	241	255
MATH INTERVENTION							30	60	
									or Scholastic magazines
12502 FLAG PARCE SOLVE ANGLE OF THE CHARGE	an a	TED A	m	TED A	TD.	TD: A	**Add \$9,00	0 from Central	for ST Math - grades 3-5
13503 ELM ENGLISH LANGUAGE TEACHING	T	TA	T	TA	T	TA			
13503 51150 SALARIES SCHOOL	4.0		5.0		5.0		326,852	414,040	440,163
13503 51154 SALARY/AIDES	7.0		3.0		3.0		0	0	·
13503 51154 SALART/AIDES 13503 51961 MEDICARE P/R TAX							5,269	6,003	
13503 54106 SUPPLIES							0	0,000	·
13503 55101 BOOKS							0	0	
13503-57101 IN-STATE TRAVEL							0	0	
13503-57105 OTHER							0	0	
TOTAL ELM ENGLISH LANGUAGE TEACHING	G						332,121	420,043	448,045
PUPIL COUNT:							119	140	150
							*Funds need	ed to support 5	ELL teachers
13510 ELE SCH ACA PRESCHOOL	T	TA	T	TA	T	TA			
13510 51150 SALARIES SCHOOL	2.0		3.0		3.0		215,715	222,369	
13510 51154 SALARIES, AIDES		2.8		2.8		2.8	94,416	105,323	-
13510 51961 MEDICARE P/R TAX					-		3,245	4,752	· · · · · · · · · · · · · · · · · · ·
13510 54106 SUPPLIES							638	1,600	
13510 55101 BOOKS							274	300	300
TOTAL ELE SCH ACA PRESCHOOL							314,287	334,344	334,892
PUPIL COUNT:							28	354,544	
TOTIL COUNT:					1		40	35	70
13511 ELM SCH ACA KINDERGARDEN	Т	TA	Т	TA	Т	TA			
									1

12/15/2016 Page 4 of 8

		2016		2017		2018	FY 2016	FY 2017 FY 2018		
NANTUCKET ELEMENTARY SCHOOL				ıll-time equivalents]					dget	
	ACT	UAL	CUR	RENT	PROJI	ECTED	ACTUAL	CURRENT	PROJECTED	
13511 51150 SALARIES SCHOOL	6.0		5.0		5.0		532,166	451,514	468,11	
13511 51961 MEDICARE P/R TAX							8,870	6,547	6,78	
13511 54106 SUPPLIES							6,084	4,000	5,00	
13511 55101 BOOKS							3,426	3,500	2,50	
TOTAL ELM COULA CA VINDED CADDEN							550 54¢	ACE EC1	492.20	
TOTAL ELM SCH ACA KINDERGARDEN PUPIL COUNT:							550,546 134	465,561 85	482,39	
Term occivit							101	00	110	
13512 ELM SCH ACA 1ST GRADE	T	TA	T	TA	T	TA				
13512 51150 SALARIES SCHOOL	6.0		6.0		6.0		585,009	595,759	606,62	
13512 51961 MEDICARE P/R TAX	0.0		0.0		0.0		9,330	8,638	8,79	
13512 54106 SUPPLIES							3,405	6,554	6,554	
13512 55101 BOOKS							3,442	4,445	3,44	
TOTAL ELM SCH ACA 1ST GRADE							601,185	615,396	625,424	
PUPIL COUNT:							109	119	105	
13513 ELM SCH ACA 2ND GRADE	T	TA	T	TA	T	TA				
13513 51150 SALARIES SCHOOL	6.0		6.0		6.0		466,326	509,934	522,95	
13513 51150 SALAKIES SCHOOL 13513 51961 MEDICARE P/R TAX	0.0		0.0		0.0		7,892	7,394	7,58	
13513 54106 SUPPLIES							2,931	4,725	5,72	
13513 55101 BOOKS							3,988	5,709	3,709	
13313 33101 BOOKS							3,700	3,707	5,70.	
TOTAL ELM SCH ACA 2ND GRADE							481,136	527,762	539,969	
PUPIL COUNT:							104	122	125	
13514 ELM SCH ACA 3RD GRADE	T	TA	T	TA	T	TA				
40#44 #44#0 GAY A DYPG GOVO OV							440.425	== 4 O < 4	#0# 0.4	
13514 51150 SALARIES SCHOOL	5.0		6.0		6.0		440,435	574,061	587,04	
13514 51961 MEDICARE P/R TAX							7,338	8,324	8,512	
13514 54106 SUPPLIES							9,973	4,000	5,000	
13514 55101 BOOKS							3,985	4,709	3,709	
13514 57101 IN-STATE:MISC TRAVEL							3,000	3,000	4,000	
TOTAL ELM SCH ACA 3RD GRADE							464,731	594,094	608,269	
PUPIL COUNT:							110	133	125	
13515 ELM SCH ACA 4TH GRADE	T	TA	T	TA	T	TA				
13515 51150 SALARIES SCHOOL	5.0		5.0		5.0		397,803	428,636	443,654	
13515 51150 SALARIES SCHOOL 13515 51961 MEDICARE P/R TAX	5.0		3.0		5.0		6,396	6,215	6,43	
13515 54106 SUPPLIES							4,361	4,000	5,000	
13515 55101 BOOKS							4,055	8,233	4,48	
13515 57101 TRAVEL							4,000	4,000	5,000	
13515 57105 OTHER EXPENSE							0	252	3,000	
TOTAL ELM GOVE LOL ANY COLUMN							44224	484 44 1	***	
TOTAL ELM SCH ACA 4TH GRADE PUPIL COUNT:							416,615	451,336 111	135	
TOTIL COUNT:							110	111	133	
13516 ELM SCH ACA 5TH GRADE	T	TA	T	TA	T	TA				
13516 51150 SALARIES SCHOOL	5.0		5.0		5.0		445,862	403,774	413,55	
13516 51961 MEDICARE P/R TAX	2.0		2.0		5.0		7,101	5,854	5,99	
13516 54106 SUPPLIES							3,292	4,000	5,00	
13516 55101 BOOKS							3,608	3,709	3,70	
13516 57101 TRAVEL							6,000	6,000	7,00	

12/15/2016 Page 5 of 8

		2016	FY	2017	FY	2018	FY 2016	FY 2017 FY 2018		
NANTUCKET ELEMENTARY SCHOOL					quivalents]			Bud		
	ACT	UAL	CUR	RENT	PROJ	ECTED	ACTUAL	CURRENT	PROJECTED	
TOTAL ELM SCH ACA 5TH GRADE							465,863	423,337	435,264	
TOTAL ELM SCH ACA 51H GRADE							405,805	423,337	435,204	
PUPIL COUNT:							93	113	115	
13518 ELM SCH ACA PHY EDUCATION	T	TA	T	TA	T	TA				
13518 51150 SALARIES SCHOOL	2.0		2.0		2.0		199,362	203,549	212,334	
13518 51961 MEDICARE P/R TAX							3,339	2,952	3,079	
13518 54106 SUPPLIES							1,986	2,000	2,000	
13518 54206 EQUIPMENT							438	2,120	2,120	
13518 55101 BOOKS 13518 57105 OTHER EXPENSE							0	0	(
13516 5/105 OTHER EAFENSE							U	U		
TOTAL ELM SCH ACA PHY EDUCATION							205,124	210,621	219,533	
13519 ELM SCH OTH SER NURSE	N	NA	N	NA	N	NA				
15517 ELIVI SCH OTH SER NUKSE	14	INA	1.4	INA	11	INA				
13519 51150 SALARIES SCHOOL	1.0		1.0		2.0		91,390	93,150	159,969	
13519 51154 NURSE ASST		1.0		1.0		1.0	32,525	33,986	34,976	
13519 51961 MEDICARE P/R TAX							1,997	1,844	2,827	
13519 53100 SCHOOL PHYSICIAN							0	1,000	1,000	
13519 54106 SUPPLIES							3,008	3,035	3,035	
13519 54206 EQUIPMENT							2,986	1,500	1,500	
13519 57101 IN-STATE:MISC TRAVEL							0	0	0	
13519 57105 OTHER EXPENSE							0	0	0	
TOTAL ELM SCH OTH SER NURSE							131,906	134,515	203,306	
								*New NIS Nurse		
13531 ELM SCH ART	T	TA	T	TA	Т	TA				
13531 51150 SALARIES SCHOOL	2.0		2.0		2.0		123,700	129,960	140,318	
13531 51961 MEDICARE P/R TAX							2,133	1,884	2,035	
13531 54106 SUPPLIES							3,735	6,455	6,485	
13531 57105 OTHER EXPENSE							0	30	(
TOTAL ELM SCH ART							120 569	138,329	1.40.020	
TOTAL ELM SCH ART							129,568	138,329	148,838	
13532 ELM SCH MUSIC	Т	TA	T	TA	Т	TA				
12524 51150 CAL A DIEC COHOO!	2.0		2.0		2.0		1(2 220	126.562	121 ((2	
13532 51150 SALARIES SCHOOL 13532 51961 MEDICARE P/R TAX	2.0		2.0		2.0		163,328 2,740	126,563 1,835	131,663	
13532 54106 SUPPLIES							1,182	2,595	2,595	
13532 54206 EQUIPMENT							241	400	400	
13532 55101 BOOKS							0	275	275	
13532 57105 OTHER EXPENSE							600	600	600	
TOTAL ELM SCH MUSIC							168,092	132,268	137,442	
							100,072	102,200	101,7772	
13533 ELM SCH COMPUTERS	T	TA	T	TA	Т	TA				
13533 51150 SALARIES SCHOOL	1.0		1.0		1.0		56,854	59,730	62,137	
13533 51961 MEDICARE P/R TAX							842	866	901	
13533 54106 SUPPLIES							1,640	3,500	3,500	
13533 57105 OTHER/REPAIRS							0	925	925	
TOTAL ELM SCH COMPUTERS							59,335	65,021	67,463	
12540 ELM COLLA CA CREO ERVICA	(E)	TE A	Œ	TD A	ran.	TD A				
13540 ELM SCH ACA SPEC EDUCA	T	TA	T	TA	T	TA				

12/15/2016 Page 6 of 8

	FY	2016	FY	2017	FY	2018	FY 2016	FY 2017 FY 2018		
NANTUCKET ELEMENTARY SCHOOL					quivalents]				dget	
	ACT	UAL	CUR	RENT	PROJ	ECTED	ACTUAL	CURRENT	PROJECTED	
13540 51150 SALARIES SCHOOL	9.0		9.0		9.0		749,533	787,253	835,198	
13540 51154 SALARIES, AIDES	7.0	16.3	7.0	18.0	7.0	18.0	602,924	626,390	629,691	
13540 51961 MEDICARE P/R TAX		10.5		10.0		10.0	20,734	20,497	21,241	
13540 54106 SUPPLIES							1,816	3,950	3,950	
13340 34100 SULLEES							1,010	3,230	3,730	
TOTAL ELM SCH ACA SPEC EDUCA							1,375,007	1,438,090	1,490,080	
PUPIL COUNT							1,373,007	91	95	
TOTE COUNT	<u> </u>						04	71	9 3	
13550 ELM SCH ACA SUBSTITUTES	Т	TA	T	TA	T	TA				
12770 71170 CALADIEC COLLOCA							25 205	27 426	25.42	
13550 51150 SALARIES SCHOOL							37,395	37,426	37,420	
13550 51153 SALARY/LG. TERM SUBSTIT							88,698	75,100	75,100	
13550 51155 SALARY SUBS FOR SP ED							27,989	14,500	14,500	
13550 51961 MEDICARE P/R TAX							2,257	1,842	1,842	
TOTAL ELM SCH ACA SUBSTITUTES	0.0		0.0		0.0		156,339	128,868	128,868	
13561 ELM SCH INST SUP LIB&AUD	L	LA	L	LA	L	LA				
13561 51150 SALARIES SCHOOL	1.0		1.0		2.0		102 067	105,109	104 706	
13561 51150 SALAKIES SCHOOL 13561 51961 MEDICARE P/R TAX	1.0		1.0		4.0		103,067	1,524	196,798	
	1						1,720		2,854	
13561 52705 AUDIO-VISUAL SUPPLIES							1,243	2,000	2,000	
13561 54106 SUPPLIES							1,860	2,447	2,447	
13561 54206 EQUIPMENT							0	8,799	8,799	
13561 55101 BOOKS							9,846	10,000	10,000	
TOTAL ELM SCH INST SUP LIB&AUD							117,736	129,879	222,897	
								*New NIS Libra	arian	
13562 ELM SCH INST SUP GUIDANCE	G	GA	G	GA	G	GA				
13562 51150 SALARIES SCHOOL	2.0		2.0		3.0		196,158	205,671	298,257	
13562 51961 MEDICARE P/R TAX					-		3,273	2,982	4,325	
13562 54106 SUPPLIES							621	950	950	
13562 55101 BOOKS							021	0	(
13562 57105 OTHER EXPENSE							0	0		
PUPIL COUNT	# OF	DIIDII	CCEEN	INDIX	IDIIAI	IV	516	721	723	
TOTAL ELM SCH INST SUP GUIDANCE				ROUPS		JL 1,	200,568	209,603	303,532	
TOTAL ELM SCH INST SUF GUIDANCE	AND	AS SIVI	ALL G	KOUFS) 		200,506	*New NIS Guid		
13564 ELM SCH INST SUP STUD ACT								1		
13564 51150 SALARIES SCHOOL	1						3,003	3,003	3,003	
13564 51961 MEDICARE P/R TAX	1						44	44	44	
13564 53100 PROFESSIONAL SERVICES	1						4,355	6,500	6,500	
13564 57105 OTHER EXPENSE							0	0,500	0,500	
TOTAL ELM SCH INST SUP STUD ACT							7,402	9,547	9,547	
							.,	7,4-11	. ,	
13571 ELM SCH OTH SERV PROF DEV	-									
13571 51150 PROF DEV SALARIES	1						495	2,957	2,95	
13571 51961 MEDICARE P/R TAX	1						7	43	43	
13571 53100 PROFESSIONAL SERVICES	1						10,153	20,000	20,000	
13571 57105 OTHER EXPENSE							4,383	22,000	22,000	
TOTAL ELM SCH OTH SERV PROF DEV							15,038	45,000	45,000	
13591 ELM SCH ADMINISTRATION	A	AA	A	AA	A	AA			·	
13371 ELIVI SCH ADMINISTRATION	A	AA	A	AA	A	AA				
13591 51150 SALARIES SCHOOL	3.0		3.0		4.0		377,110	373,234	505,699	
13591 51157 NTA STIPENDS	1						20,068	24,234	24,23	

12/15/2016 Page 7 of 8

13591 51169 SALARIES DESE 03		FY 2		FY	FY 2017 FY 2			FY 2016	FY 2017	FY 2018
1359 51188 SALARIES DESE 02	NANTUCKET ELEMENTARY SCHOOL		Personi	nel [full	-time eq	uivalen	ts]		dget	
13591 51169 SALARIES DESE 03			UAL	CUR	RENT	PROJ	ECTED	ACTUAL	CURRENT	PROJECTED
1359 51961 MEDICARE P/R TAX			1.0		1.0		1.0	49,048	62,647	64,526
1359 5310 CONTRACTED SERVICES	13591 51159 SALARIES DESE 03		1.5		2.3		2.5	112,183	151,849	168,677
13591 53110 GENERAL:PRINTING	13591 51961 MEDICARE P/R TAX							6,478	8,874	11,065
13591 54106 SUPPLIES	13591 53100 CONTRACTED SERVICES							431	900	900
13591 57105 OTHER EXPENSE	13591 53110 GENERAL:PRINTING							1,380	3,000	2,000
TOTAL ELM SCH ADMINISTRATION								2,368		2,000
TOTALS PUPIL COUNT:	13591 57105 OTHER EXPENSE							1,650	2,070	2,070
TOTALS PUPIL COUNT:	TOTAL ELM SCH ADMINISTRATION							570,716	629,307	781,171
ELEMENTARY * STAFF SUMMARY * ACTUAL CURRENT PROJECTED								*N		
ELEMENTARY * STAFF SUMMARY * ACTUAL CURRENT PROJECTED	TOTALS PUPIL COUNT:							688	718	755
Teaching Assistants										estimate-only
Teachers 50.0 52.0 52.0 0.0 Teaching Assistants 1.0 0.0 0.0 0.0 Special Services Teachers 11.0 12.0 12.0 12.0 Special Services Teaching Assistants 19.1 20.8 20.8 20.8 Nurses & Nurse Assistants 1.0 1.0 1.0 2.0 1.0 Librarians & Librarian Assistants 2.0 2.0 3.0 4.0 3.0 Guidance & Guidance Assistants 2.0 2.0 3.0 4.0 4.0 - Secretaries / Clerk DOE 02 1.0 1.0 1.0 1.0 4.0 - Administrative Assistants DOE 3 1.5 2.3 2.5 5.3 5.3 PERSONNEL TOTALS: 91.6 96.1 100.3 5.0 5.0 5.3 5.0 SALARIES [51100-51950] 7,099,534 7,442,218 8,036,04 5.0 5.0 5.0 5.0 5.0 5.0 5.0 5.0 5.0 5.0 5.0 5.0 5.0<	FI FMENTADV * STAFF SIIMMADV *	ACT	TIAT	CHD	DENT	PP() I	FCTFD			
Teaching Assistants			UAL		KENI		ECTED			
Special Services Teaching Assistants		30.0	1.0	32.0	0.0	32.0	0.0			
Special Services Teaching Assistants		11.0	1.0	12.0	0.0	12.0	0.0			
Nurses & Nurse Assistants 1.0 1.0 1.0 1.0 2.0 1.0 Librarians & Librarian Assistants 1.0 1.0 1.0 2.0 3.0 Guidance & Guidance Assistants 2.0 2.0 3.0 Administration 3.0 3.0 4.0 - Secretaries / Clerk DOE 02 - Administrative Assistants DOE 3 1.5 2.3 2.5 PERSONNEL TOTALS: 91.6 96.1 100.3 ELEMENTARY * FINANCIAL SUMMARY * SALARIES [51100-51950] 7,099,534 7,442,218 8,036,04 MEDICARE [51961] 100,3927 107,913 116,525 CONTRACTED SERVICES [52-53,999] 16,320 31,400 30,40 SUPPLIES [54106] 81,586 93,257 98,18 EQUIPMENT [54206] 3,665 12,819 12,81 BOOKS [55,000's] 36,605 42,980 41,05 TRAVEL, OTHER [57] 19,633 38,877 41,599 HARDWARE/SOFTWARE [58,000's] 40,559 19,223 29,00		11.0	19.1	12.0	20.8	12.0	20.8			
Librarians & Librarian Assistants 1.0 1.0 2.0 Guidance & Guidance Assistants 2.0 2.0 3.0 Administration 3.0 - Secretaries / Clerk DOE 02 - Administrative Assistants DOE 3 1.5 2.3 2.5 PERSONNEL TOTALS: 91.6 96.1 100.3 ELEMENTARY * FINANCIAL SUMMARY * SALARIES [51100-51950] MEDICARE [51961] CONTRACTED SERVICES [52-53,999] SUPPLIES [54106] EQUIPMENT [54206] EQUIPMENT [54206] BOOKS [55,000's] TRAVEL, OTHER [57] HARDWARE/SOFTWARE [58,000's] 10.0 1.0 1.0 1.0 1.0 1.0 1.0 1	_	1.0		1.0		2.0				
Guidance & Guidance Assistants 2.0 2.0 3.0 4.0 Administration 3.0 3.0 4.0 4.0 - Secretaries / Clerk DOE 02 1.0 1.0 1.0 4.0 - Administrative Assistants DOE 3 1.5 2.3 2.5 4.0 PERSONNEL TOTALS: 91.6 96.1 100.3 5.0 5.0 5.3 5.0 5.0 5.3 5.0			1.0		1.0		1.0			
Administration 3.0 3.0 4.0 - Secretaries / Clerk DOE 02 1.0 1.0 1.0 - Administrative Assistants DOE 3 1.5 2.3 2.5 PERSONNEL TOTALS: 91.6 96.1 100.3 ELEMENTARY * FINANCIAL SUMMARY * SALARIES [51100-51950] 7,099,534 7,442,218 8,036,04 MEDICARE [51961] 100,32 EONTRACTED SERVICES [52-53,999] 16,320 31,400 30,40 SUPPLIES [54106] 81,586 93,257 98,18 EQUIPMENT [54206] 100,30 30,605 12,819 12,81 BOOKS [55,000's] 17,090,534 7,442,218 100,913 116,52 TRAVEL, OTHER [57] 19,633 38,877 41,59 HARDWARE/SOFTWARE [58,000's] 40,559 19,223 29,00										
- Administrative Assistants DOE 3 68.0 23.6 71.0 25.1 75.0 25.3 PERSONNEL TOTALS: 91.6 96.1 100.3 ELEMENTARY * FINANCIAL SUMMARY * SALARIES [51100-51950] 7,099,534 7,442,218 8,036,04 MEDICARE [51961] 109,827 107,913 116,52 CONTRACTED SERVICES [52-53,999] 16,320 31,400 30,40 SUPPLIES [54106] 81,586 93,257 98,18 EQUIPMENT [54206] 81,586 93,257 98,18 EQUIPMENT [54206] 3,665 12,819 12,81 BOOKS [55,000's] 36,605 42,980 41,05 TRAVEL, OTHER [57] 19,633 38,877 41,59 HARDWARE/SOFTWARE [58,000's] 40,559 19,223 29,000										
- Administrative Assistants DOE 3 68.0 23.6 71.0 25.1 75.0 25.3 PERSONNEL TOTALS: 91.6 96.1 100.3 ELEMENTARY * FINANCIAL SUMMARY * SALARIES [51100-51950] 7,099,534 7,442,218 8,036,04 MEDICARE [51961] 109,827 107,913 116,52 CONTRACTED SERVICES [52-53,999] 16,320 31,400 30,40 SUPPLIES [54106] 81,586 93,257 98,18 EQUIPMENT [54206] 81,586 93,257 98,18 EQUIPMENT [54206] 3,665 12,819 12,81 BOOKS [55,000's] 36,605 42,980 41,05 TRAVEL, OTHER [57] 19,633 38,877 41,59 HARDWARE/SOFTWARE [58,000's] 40,559 19,223 29,000	- Secretaries / Clerk DOE 02		1.0		1.0		1.0			
68.0 23.6 71.0 25.1 75.0 25.3 PERSONNEL TOTALS: 91.6 96.1 100.3 ELEMENTARY * FINANCIAL SUMMARY * SALARIES [51100-51950] 7,099,534 7,442,218 8,036,04 MEDICARE [51961] 109,827 107,913 116,52 CONTRACTED SERVICES [52-53,999] 16,320 31,400 30,40 SUPPLIES [54106] 81,586 93,257 98,18 EQUIPMENT [54206] 3,665 12,819 12,81 BOOKS [55,000's] 36,605 42,980 41,05 TRAVEL, OTHER [57] 19,633 38,877 41,59 HARDWARE/SOFTWARE [58,000's] 40,559 19,223 29,00										
PERSONNEL TOTALS: 91.6 96.1 100.3 ELEMENTARY * FINANCIAL SUMMARY * SALARIES [51100-51950] 7,099,534 7,442,218 8,036,04 MEDICARE [51961] 109,827 107,913 116,52 CONTRACTED SERVICES [52-53,999] 16,320 31,400 30,40 SUPPLIES [54106] 81,586 93,257 98,18 EQUIPMENT [54206] 3,665 12,819 12,81 BOOKS [55,000's] 36,605 42,980 41,05 TRAVEL, OTHER [57] 19,633 38,877 41,59 HARDWARE/SOFTWARE [58,000's] 40,559 19,223 29,00	134111111111111111111111111111111111111	68.0		71.0		75.0				
SALARIES [51100-51950] 7,099,534 7,442,218 8,036,04 MEDICARE [51961] 109,827 107,913 116,52 CONTRACTED SERVICES [52-53,999] 16,320 31,400 30,40 SUPPLIES [54106] 81,586 93,257 98,18 EQUIPMENT [54206] 3,665 12,819 12,81 BOOKS [55,000's] 36,605 42,980 41,05 TRAVEL, OTHER [57] 19,633 38,877 41,59 HARDWARE/SOFTWARE [58,000's] 40,559 19,223 29,00	PERSONNEL TOTALS:									
SALARIES [51100-51950] 7,099,534 7,442,218 8,036,04 MEDICARE [51961] 109,827 107,913 116,52 CONTRACTED SERVICES [52-53,999] 16,320 31,400 30,40 SUPPLIES [54106] 81,586 93,257 98,18 EQUIPMENT [54206] 3,665 12,819 12,81 BOOKS [55,000's] 36,605 42,980 41,05 TRAVEL, OTHER [57] 19,633 38,877 41,59 HARDWARE/SOFTWARE [58,000's] 40,559 19,223 29,00										
SALARIES [51100-51950] 7,099,534 7,442,218 8,036,04 MEDICARE [51961] 109,827 107,913 116,52 CONTRACTED SERVICES [52-53,999] 16,320 31,400 30,40 SUPPLIES [54106] 81,586 93,257 98,18 EQUIPMENT [54206] 3,665 12,819 12,81 BOOKS [55,000's] 36,605 42,980 41,05 TRAVEL, OTHER [57] 19,633 38,877 41,59 HARDWARE/SOFTWARE [58,000's] 40,559 19,223 29,00	FLEMENTARY * FINANCIAI SUMMADY *									
MEDICARE [51961] 109,827 107,913 116,52 CONTRACTED SERVICES [52-53,999] 16,320 31,400 30,40 SUPPLIES [54106] 81,586 93,257 98,18 EQUIPMENT [54206] 3,665 12,819 12,81 BOOKS [55,000's] 36,605 42,980 41,05 TRAVEL, OTHER [57] 19,633 38,877 41,59 HARDWARE/SOFTWARE [58,000's] 40,559 19,223 29,00								7 099 534	7 442 218	8 N36 N45
CONTRACTED SERVICES [52-53,999] 16,320 31,400 30,40 SUPPLIES [54106] 81,586 93,257 98,18 EQUIPMENT [54206] 3,665 12,819 12,81 BOOKS [55,000's] 36,605 42,980 41,05 TRAVEL, OTHER [57] 19,633 38,877 41,59 HARDWARE/SOFTWARE [58,000's] 40,559 19,223 29,00										
SUPPLIES [54106] 81,586 93,257 98,18 EQUIPMENT [54206] 3,665 12,819 12,81 BOOKS [55,000's] 36,605 42,980 41,05 TRAVEL, OTHER [57] 19,633 38,877 41,59 HARDWARE/SOFTWARE [58,000's] 40,559 19,223 29,00										
EQUIPMENT [54206] 3,665 12,819 12,81 BOOKS [55,000's] 36,605 42,980 41,05 TRAVEL, OTHER [57] 19,633 38,877 41,59 HARDWARE/SOFTWARE [58,000's] 40,559 19,223 29,00										98,185
BOOKS [55,000's] 36,605 42,980 41,05										12,819
TRAVEL, OTHER [57] 19,633 38,877 41,59 HARDWARE/SOFTWARE [58,000's] 40,559 19,223 29,00										41,057
HARDWARE/SOFTWARE [58,000's] 40,559 19,223 29,00								/	,	41,595
	HARDWARE/SOFTWARE [58,000's]									29,000
1U1AL3. 71.0 70.1 100.3 /40/./47 /./00.00/ 0.403.02	TOTALS:		91.6		96.1		100.3	7,407,729	7,788,687	8,405,624

12/15/2016 Page 8 of 8